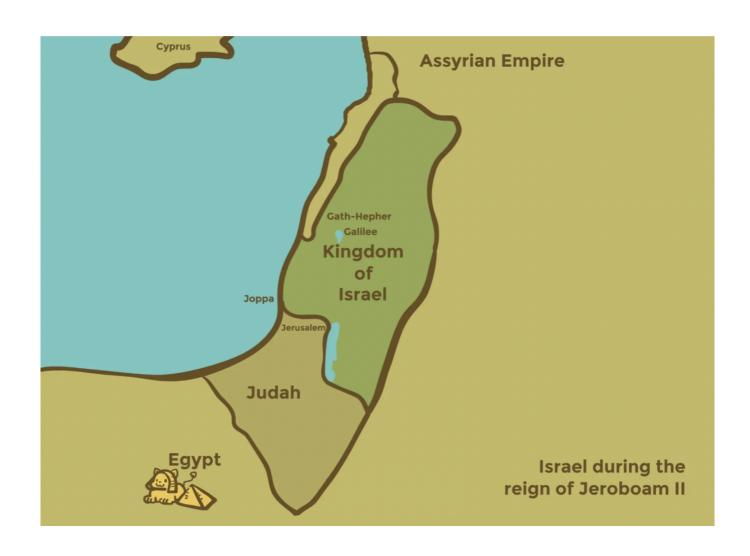
The Divided Kingdom

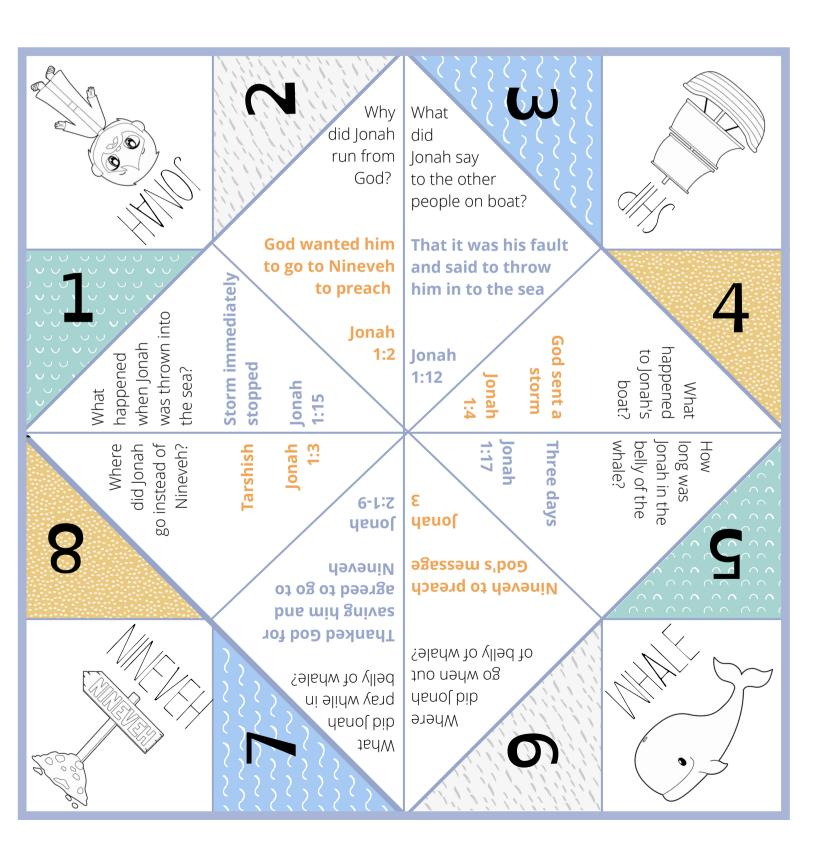




Nineveh was to the east of Israel. Tarshish was to the west. Jonah wanted to get as far away from God's calling as possible.

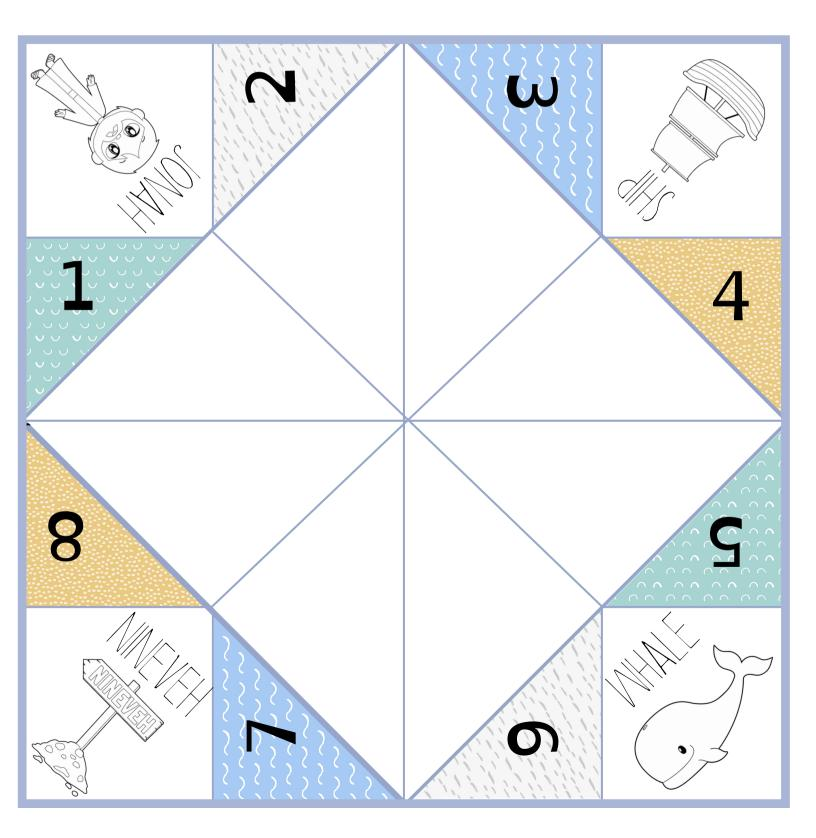
Jonah and the Whale Paper Craft

- 1. Print and fold the Jonah and the Whale activity using the included instructions.
- 2. Get one person to choose one of the top four squares. Spell out the word while opening and closing.
- 3. Player picks a number from inside square. Count out the number while opening and closing. Repeat this step again.
- 4. Read the question and look up the scripture verse.
- 5. Repeat as many times as you like.

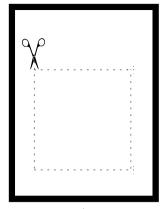


Jonah and the Whale Paper Craft

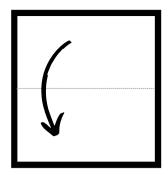
- 1. Print and fold the Jonah and the Whale activity using the included instructions.
- 2. Get one person to choose one of the top four squares. Spell out the word while opening and closing.
- 3. Player picks a number from inside square. Count out the number while opening and closing. Repeat this step again.
- 4. Read the question and look up the scripture verse.
- 5. Repeat as many times as you like.



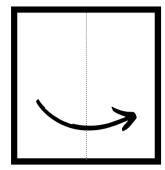
How to fold the Paper Craft



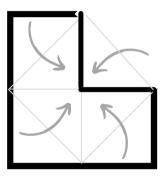
Cut out the square




With the square design facing up, fold the square in half vertically. Then unfold.



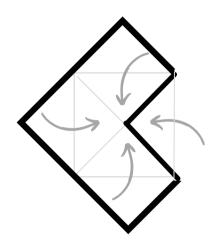
With the design facing up, fold the square in half horizontally. Then unfold.




With the design facing down, fold each corner into the center.



Flip the Easter Story over.



Fold each corner into the center.



Fold in half, just to crease the paper, then unfold. Fold in half the other way, then unfold.



Slide fingers under each flap and adjust to make it into a finished Easter Story..